



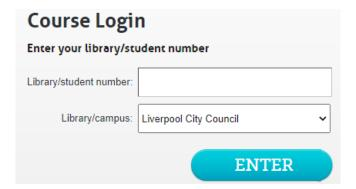
NSW AMES

NSW AMES offers a range of English language courses ranging from beginner, intermediate and advanced levels to help you improve your speaking, listening, reading and writing skills for everyday conversation.

The World Wide English and Living in Australia courses provide an overview of the English language for those with English as a second language, and the six doctors modules are more advanced for practitioners of medicine working in Australia.

Logging in

To access <u>NSW AMES</u>, click on the link and provide your membership number (from your card, starting with 2000, or if you signed up online, your member number starting with C). Select Liverpool City Council from the list of Library/campus options.



Home page

Once signed in, the page will open to the list of courses. Choose whichever one you are interested in by clicking Start Now.



Starting a course: World Wide English and Living in **Australia**

When you click Start now for World Wide English or Living in Australia, you'll be giving a list of levels by moving your mouse over + Course menu.

From there, click on the level you are interested in.

< Back to Courses

+ Course menu

World Wide English: 1

Beginner English level. General English skills.

1.1.1: Introductions

1.1.2: Personal details 1.1.3: A job

1.2.1: Important people

1.2.2: habits and routines

1.2.3: My home 1.3.1: My place 1.3.2: Filling out forms

1.4.1: Getting together 1.4.2: Party planning

1.4.3: Party time

1.5.1: That time of year

1.5.2: Where do you ...? 1.5.3: A popular choice

World Wide English: 2

Beginner English level. General English skills.

2.1.1: Update your status

2.1.2: On the phone

2.1.3: Keeping in touch

2.2.1: An event in your town

2.2.2: Your weekend

2.2.3: Buying tickets 2.3.1: Firsts

2.3.2: Important moments

2.3.3: A younger you

2.4.1: The last time I 2.4.2: That's the plan

2.4.3: All in the experience

2.5.1: Giving advice

2.5.2: Buying things in a pharmacy 2.5.3: Tell me everything

This will open the course.

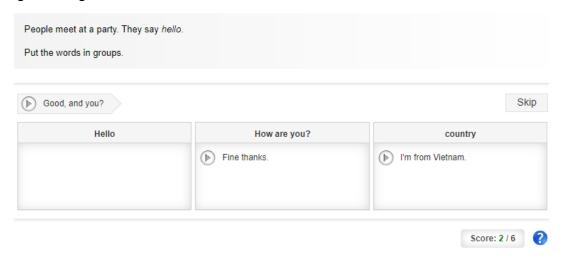


Turn the pages by using the left or right arrows in the bottom right corner.

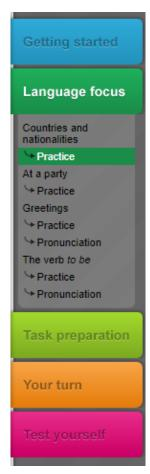


Each page will give you a story that could happen in real life and most will also include an activity to practice your skills.

Any activities will score you at the bottom, but you'll be given chances to fix any that you get wrong.



If you need to go back to another section to read something again, you can do that on the right side of the page.



Starting a course: Doctors Modules

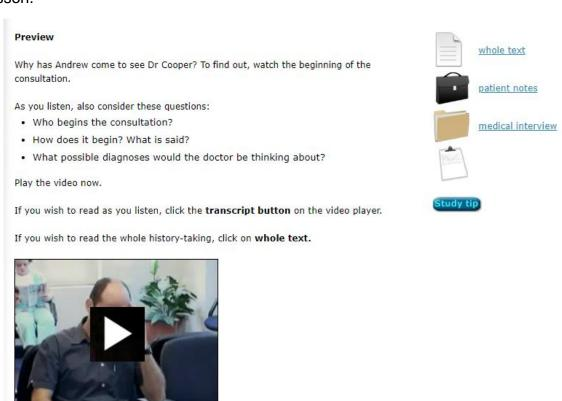
When you click Start now for any of the Doctors modules, the course will open.

On the left side of the screen, there will be a list of lessons included in that module, and the centre of the page will have the lesson.

Turn the pages by using the left or right arrows at the bottom of the lessons.



The lessons will follow examples of patients you might see, and to the right of the lesson, there will be more information about that patient or study tips about that lesson.



Some lessons will also ask questions, which you can correct if you get wrong, and there are assessments at the end of every module.